

www.kinlochequip.com

AT KINLOCH WE FIND A WAY TO GET YOU THE EQUIPMENT YOU NEED WHEN YOU NEED IT!

RENTALS

All of our favorite products can be rented. Rent to own programs. We can tailor a rent to own program to meet your needs. We offer programs from one month to 12 months with purchase options at the end.

LEASING

We have many sources for leasing/finance that offer great rates to customers with good credit, to options for those who don't.

GOVERNMENTAL LEASING

We also have several options for leasing to governmental agencies. Also our Milel After Mile program is available to our customers as a turnkey purchase or lease with full service and "up-time" guarantees.











TABLE OF CONTENTS

ELGIN

2. LEASING	18.
3. MILE AFTER MILE	19.
4. SAFETY	20
5. KINLOCH RENTS	21.
6. VACTOR - 2100i	22.
7. VACTOR - 2100i	23.
8. VACTOR	24
9. VACTOR	25
10. IMPACT	26
11. VACTOR - RAMJET	27.
12. VACTOR - RAMJET	28
13. TRUVAC	29.
14. ELGIN	30
15. ELGIN	31.
16. ELGIN	AC
17. ELGIN	

ELGIN ELLIOTT ELLIOTT STEPP STEPP BUILTRITE LEMCO RAUSCH RAUSCH RC MOWER PACIFIC-TEK HATHORN,WACKER,KEG PARTS,SETCOM,KOOLVEST CESSORIES

MILE AFTER MILE Turnkey Leasing Solution

EQUIPMENT PURCHASES HAVE FEW_GUARANTEES

- Are you prepared for a major expense after the unit goes out of warranty?
- Do you have the trained-maintenance staff to maintain and repair these specialized pieces of equipment you need?
- Can your maintenance crew benefit by having a factory trained staff
 repair these highly specialized units, freeing them up to keep the day-to-day units up and running?

WHAT IF:

★ You could take these headaches off your plate?

Instead of wasting countless hours trying to fix mechanical
 issues your crew doesn't see every day you could pick up a phone, make a call and make that problem our problem?

★ You could get a loaner within 4 days, should your unit not be ready?

As an alternative to the traditional equipment acquisition model, we offer a turnkey "cradle to grave" equipment acquisition and operation solution that achieves the best of both worlds... High productivity and low cost of ownership and operation. We call this program; Mile After Mile[™]



Kinloch Equipment & Supply, Inc. and our suppliers are concerned about the safety of the end users and the operators of the equipment we represent.

Vactor Manufacturing and the 2100i offer the RDB 1015 Boom that minimizes contact with vacuum tubes and clamps that reduces back injuries, pinch points and contact with raw sewage.

The Vactor 2100i has been designed with many ergonomic features that reduce repetitive motion injuries, and unnecessary movement around the vehicle.

TruVac's innovative design allows the operator to set up the unit is such a way that they can quickly get to work with-out excessive set-uptime limiting the user to exposure to injury.

Federal Signal is the world leader in innovative equipment, signaling products and communication and security systems. Kinloch Equipment represents several of the Federal Signal Environmental Solutions Group products that are offered standard with back-cameras and feature the highest quality lighting from Federal Signal.

The innovative RC Mower eliminates the need to have operators mowing dangerous slopes.

Kinloch Equipment offers many safety related accessories such as:



ZippKool cooling products that include cooling jackets, and hardhat fans are designed to keep workers

cool and protect against heat related injuries. Not to mention more productive employees.



We have the equipment you need, when you need it!





VACTO

THE VACTOR 2100i

6

COMBINATION SEWER CLEANER



POWERFUL POSITIVE DISPLACEMENT VACUUM

Blower is chassis-driven directly through a continuous-duty transfer case. This boosts efficiency and reliability and eliminates belts, pulleys, clutches, drive line slip and maintenance. An inlet volume of up to 5,000 CFP and 18 Hg significantly increases the velocity pull of debris at greater working depths.

2100i PD

VACTOR

For all-around sanitary and storm sewer cleaning

Outstanding Performance

• Easy Load, Fast Dump Debris Body • Aluminum Water Tanks

Positive

Displacement

- Multi-Stage Blower Filtration System Direct-Driven Hydraulic Water Pump
- Front-Mounted Hose Reel
 Fully Hydraulic Boom
 Complete Operator Control

POSITIVE DISPLACEMENT VACUUM MODELS





INTUITIVE + INTELLIGENT +INNOVATIVE

VACTOR 2100 THIS CHANGES EVERYTHING.. AGAIN!



The industry leading Vactor 2100i combination sewer cleaner is now available in a Single Engine for the Single or Dual Stage Fan Models!

The 2100i Single Stage Fan provides a cost effective, efficient solution to the growing EPA mandated emissions standards for mobile engines and on-highway chassis engines. It takes advantage of the unused power available in the chassis engine. The new model utilizes a closed-loop hydrostatic drive system to the fan vacuum system and has been thoroughly tested and validated to meet Vactor's standard for quality and durability.

2100i Fan

The patent pending controls manage a hydraulic drive system that features a variable displacement pump and variable displacement motor. The motor will shift displacement based on fan load. In high torque load condition the motor will shift to higher displacement, while in low torque load condition the motor will shift to a lower displacement. Essentially you get the power you need, when you need it.

Single Engine

Single or Dual Stage

Fan Models

The 2100i Single Engine Dual Stage Fan provides all the same great performance with greatly increased flow.

Ideal for pulling material long distances

2100i FAN VACUUM SINGLE ENGINE



system functions into a single, simple control panel!



FULLY CUSTOMIZABLE

WATER RECYCLING SYSTEM



SELF-CLEANING

5-STAGE FILTRATION SYSTEM

STAINLESS STEEL CONSTRUCTION

USES THE VACTOR JET-RODDER PUMP

NO NEED TO ENTER A BODY OR TANK TO MAINTAIN THE SYSTEM COMPONENTS VACTOR JETRODDER® SINGLE PISTON WATER PUMP THE ONLY PUMP DESIGNED EXCLUSIVELY FOR SEWER CLEANING!

Pressures up to 3000 PSI

0 to 100 GPM

VACTO



1000

Optional Wireless Controller

Handheld remote features a view screen for monitoring key operational functions including hose reel control, boom control, e-stop and more!



Hands-free accessory light option

Explosion Proof

Waterproof

Safe for use in areas where flammable chemicals, gases or vapors exist.

Designed by Vactor Manufacturing with operator safety, efficiency, and ease of operation in mind.



IMPACT VAC 100

IMPACT

INTRODUCING

THE NEW VACTOR IMPACT

MPAC



VACUUM SYSTEM Max inlet volume 2,400 CFM 15" Hg



DEBRIS BODY 50° dump angle

2103 MIDSIZE SEWER CLEANER

180° BOOM ROTATION 180° REEL ROTATION

40 GPM @2500 PSI WATER SYSTEM 5FT BOOM EXTENDED



No CDL Required

- Budget alternative
- Amazing Versatility
- More Maneuverability



850 TRUCK SERIES





1500 gallon capacity 10 year warranty



JetRodder Pump 80 GPM @ 2500 PSI 2 year warranty



Instituting a regular line maintenance program is easy with the Ramjet 850 truck-mounted jetter. Equipped with the Vactor JetRodder water pump, the Ramjet effectively breaks up blockages in sanitary lines, flushes out debris and scours sewer lines clean.

The Ramjet can be configured to meet your exact application requirements.

Truck jetters available on cab-over or conventional chassis

LOW PROFILE
 RUN DRY PUMP
 WIDE HOSE REEL
 SEVERAL PUMP OPTION
 DUAL REEL AVAILABLE

CON RAMJET



The Vactor Ramjet is the perfect machine for faster, safer response to sewer blockages, as well as regular preventive line maintenance. Given its simple and maneuverabledesign, a single operator can operate the Ramjet truck, trailer or skid mount quickly and effectively.

FEATURES.

LOW PROFILE JET TRAILER

RUN DRY PUMP

WIDE HOSE REEL

COMPLETELY ENCLOSED HATZ DIESEL ENGINE

DURA CAST WATER TANKS

TRAILER NATM CERTIFIED

BENEFITS

Easier to see over and around and to reverse

Pump certified to run dry without damage

Makes for stronger reel. less down time, and fewer problems

Protects engine from elements and vandals State of the art polypropylene construction for longevity Ensures longer trailer life





VACUUM EXCAVA

PARK-N-DIG[™] Quick setup design that allows operators to flip a single switch to begin

TRUVAC

Compact design for easy maneuverability available in Non CDL configuration

> **SINGLE ENGINE Designed for** unmatched performance

The most innovative sub-co vacuum excavator on the market.

SPECIFICATIONS

BOOM CHASSIS **DEBRIS BODY VACUUM SYSTEM WATER SYSTEM**

BOOM

CHASSIS

DEBRIS BODY

WATER SYSTEM **VACUUM SYSTEM** 6° vacuum system, extendable to 14° 6° reach, 210° rotation Class 6 non CDL or Class 7 chassis options

AIR AND HYDRO Aultiple excavation options for all conditions

PRODIGY Versatility meets compact A REAL PROPERTY OF in a powerful package.

FAST AND EFFICIENT

Locate underground utilities while

SPECIFICATIONS

BOOM CHASSIS DEBRIS BODY **VACUUM SYSTEM** WATER SYSTEM

6" vacuum system, extendable to 16' reach, 320° rotation Multiple options includi Aultiple options including not FET choices Q° tilting 9 yd² debris body ositive displacement blower rated at 16 in-HG and 3200 cfm



biggest and toughest jobs.



0 gpm @ 3000 psi water pump with DigRight® technology



Multiple storage options for a variety of applications

VACUUM SYSTEM OPTIONS

Wide range of types, flow & pressure ratings available

🌐 www.kinlochequip.com 🥤 🕇 @kinlochequip 🍠 @kinlochequip j 🏻 @kinlochequip

14

Regent MID-DUMP REGENERATIVE AIR STREET SWEEPER

The Regen X was designed with the you in mind! Easy to use, easy to clean and easy to maintain, this sweeper was built by Elgin but designed by you!



ELGIN CROSSWIND 1

The Crosswind 1 steps ahead as the market leader with innovative single-engine technology that will increase productivity and decrease maintenance time and costs.

- Single push-button on-the-fly operation
- Ease of maintenance saves time and money
- Improved operator experience
- Increases productivity
- Easy to use and learn
- Compact design







Back-up camera

ELGIN

Megawind

Alarm system

ELGIN MÉGAWIN COMBINATION LEAF/DEBRIS VACUUM CATCH BASIN CLEANER/STREET SWEEPER

The Megawind is suited for general street sweeping, and catch basin cleaning applications, and sucking up bulky material such as leaves, sticks, and construction debris,



8 cubic yd. hopper Rear, ground level dumping

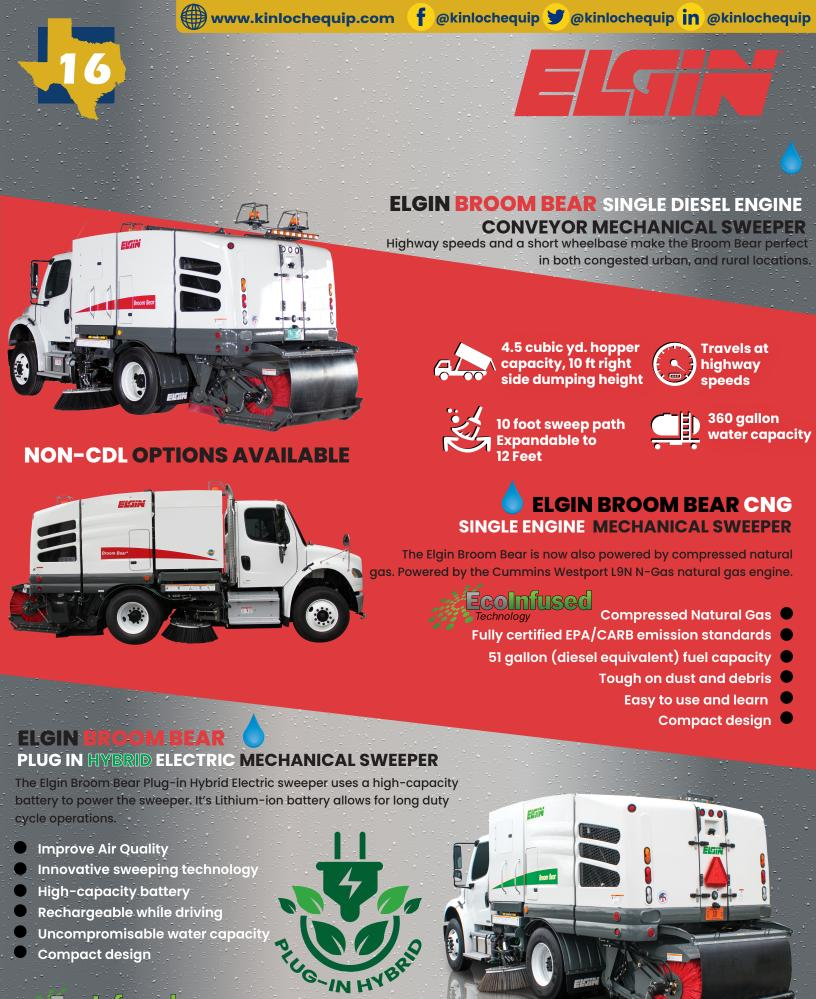


12 foot sweep path





water capacity



	ECO	Infi	JS(A	0	e 	
9	Techno	logy					

ELGIN ROAD WIZARD

DUAL ENGINE SQUEEGEE/CONVEYOR MECHANICAL SWEEPER

Improved and simplified, this dual-engine design is the best of both worlds; increased operator efficiency and

productivity, for superior results.

BEST OF BOTH WORLDS

highway speeds

Travels at



5.4 cubic yd. hopper capacity, 10 ft right side dumping height





T

Broom Badger

- Choice of squeegee or no-jam belt
- Flexible mounting chassis
- Powers through heavy gravel
- double scissor lifting mechanism

ELGIN

- Uniform dumping
- Dual engine design



Elfiñ

■ ELGIN BROOM BADGER™

DUAL ENGINE SQUEEGEE CONVEYOR

The compact, low-profile design provides easy access to tree-lined streets. The short 109" wheelbase and tight turning radius allows manéuverability around cul-de-sac curb lines and tight, winding streets.

[تي]

4 cubic yd. hopper capacity A 10ft left side variable high dump





water capacity







EASY TO OPERATE. EASY TO MAINTAIN. NO COL REQUIRED.

🌐 www.kinlochequip.com 🥤 🕇 @kinlochequip 🎔 @kinlochequip in @kinlochequip

18

ELGIN EAGLE® DUAL ENGINE BELT CONVEYOR MECHANICAL SWEEPER

A proven mechanical broom sweeper with reliable, heavy duty performance, high dump capability and superior operator comfort, look to the Elgin Eagle.

EASY TO MAINTAIN BUILT TO LAST.







4.5 cubic yd. hopper \ capacity, 10 ft variable dump height



WATERLESS EAGLE WITH DRY DUST CONTROL

The Waterless Eagle is an efficient and productive sweeper that can:

_

Elsik

Increase operations productivity through elimination of untimely filling of water tanks

Eliminates mud build up on sweeper components; reduces unit clean-up times

Provides environmental benefits; reduction in water usage footprint, and less road silt left from waterbased dust controlled sweepers Minimizes fugitive dust emissions using patented waterless technology with media performance of 99% at 2.5 microns



WATER CONSERVATION. YEAR ROUND SWEEPING. LOW DUST EMISSIONS.

ELGIN PELICAN THREE WHEEL MECHANICAL SWEEPER

Maneuverability, visibility, economy, serviceability and single lane dumping with a sweep system that easily handles heavy compacted dirt and bulky debris aré all features of the Elgin Pelican.

DON'T SETTLE FOR ANYTHING LESS.⁶



3.6 cubic yd. hopper **capacity**, front dumping



10 foot sweep path 9ft 6in dump height 220 gallon water capacity







THREE WHEEL MECHANICAL SWEEPER WITH DRY DUST CONTROL

The waterless dust control system inclu

- Dust skirting system
- Dust separator in the hopper
- Dust control fan with a maintenance-free filter

Industrial Pelican Standard Feature

- 360° visibility cab
- Fresh air intake & re-circulation
- Conveyor launch ramp
- Boron runners for longevity
- Dirt shoe "wings"
- Outstanding maneuverability
- Variable height front dump hopper
- Durable, purpose-built chassis
- Efficient, comfortable cab

*PM10 Certified



ENGINEERED FOR RELIABILITY





HI-REACH

- Point and Shoot Telescopic Boom Design for Ease of Operation
- ANSI A92.2 Compliance
- High Quality, Off the Shelf Components
- Full-Length Heavy-Duty Sub-frame
- 360 Degree Continuous Rotation
- **Rugged Structural and Boom Design**

DIGGER DERRICK



- Mounts on tandem axle chassis
- Digging radius of up to 41'
 - Best in class 20,000 ft-lb high torque digger
 - Full-span and mid-span outriggers
 - Heavy-duty tilting pole claw and pole guide
 - Ability to handle and stow augers up to 48" in diameter

BUILT TO WORK HARD

Equipment that stands the test of time.



ENGINEERED FOR RELIABILITY

BOOMTRUCK

- High Capacity Single Line Pull Winches
 High Capacity Two-Speed Winch
 Heavy-Duty Turret Rotation Bearing
 Full-Color Load Moment Indicator (LMI)
- Ride-Around Stand-up Control Console
- Multi-Mode Glide Swing Rotation

Elliott BoomTrucks are qualified for even the most specific applications, from setting trusses, lifting coil tubing, working dockside or raising materials to height. Industry-Leading Two Year Parts and Labor and Lifetime Structural Warranties.

E145



HELPING YOU BE THE BEST

Your Choice of Oil/Electric/Hydraulic Controls Customized Outrigger Solutions for a Range of Chassis and Terrain Friction-Free Jib Extension System Jib Stowage on Either Side of Boom Oversized Boom Tip Jib and Accessory Mounting 'Ears' Heavy Duty Boom Tip

Operators can be assured of comfort and ease-of-use, too, whether on the ground or in the air.



OJK-V Asphalt Crack Sealing Kettle



SMMT Trailer Asphalt Re-cycler



SPH Asphalt Hot Box



SPHD Asphalt Dump Style Hot Box



SPH-OJ Asphalt Auger Discharge Hot Box

42



SMT Asphalt Mini Tanker



STEPP MFG.

ASPHALT MAINTENANCE EQUIPMENT

At Stepp Manufacturing Co. Inc., we specialize in manufacturing asphalt equipment designed to heat, melt, transport, and store bitumen and asphalt materials for highway maintenance, pothole repair, and parking lot maintenance such as crack sealing, pothole patching, and seal coating.

OUR PRIMARY FOCUS HAS ALWAYS BEEN ON THE DESIGN AND MANUFACTURING OF HEATING AND MELTING EQUIPMENT FOR THE HIGHWAY AND ROOFING INDUSTRIES





🌐 www.kinlochequip.com 🛛 🛉 @kinlochequip 🎔 @kinlochequip ϳ 🌒 @kinlochequip





GRAPPLE TRUCKS AND LOADERS

BUILTRITE HANDLERS & ATTACHMENTS

Builtrite™ Trash Handling

Designed for handling, densifying and sorting all types of solid waste. These grapples are ideal for loading into truck trailers, roll-off containers or railroad cars. The finest materials are used to provide maximum durability, exceptional performance and low maintenance, reducing your downtime.

KEY FEATURES INCLUDE:

360 continuous rotation on heavy-duty bearing with high torque motor and highpressure hydraulic swivel.

SINCE 1989

ABUILTBITE

- Made in U.S.A
- High tensile steel used throughout.
- Replaceable bushings on all pivot points.
- Bolt on replaceable wear edges.
- Easily accessible, yet well-protected grease zerks.
- Debris bodies from 20 cu yds. to 40 cu yds.
- Large surface area when closed for optimal tamping performance.





For over 54 years Lemco has been producing high quality grapples.

Lemco products are known for their long-wear life, advanced and innovative hydraulic options that function much smoother and have a quicker response time, as opposed to competitive products. What really sets Lemco apart, however, is their ability and willingness to listen to their customers' needs and preferences. They are willing to adapt their designs to meet these requirements.





A LIGHTWEIGHT LOADER THAT HOLDS THE HEAVYWEIGHT TITLE!

KEY FEATURES INCLUDE:

- Maximum Horizontal Reach 22' 6"
- Simple to Operate Hydraulic pilot joystick controls allow for easy operation.
- Easier Access Dual ladders allow the loader to be accessed from either side.
- Continuous Rotation Allows operator to work at all angles in efficient manner without twisting hoses.
- Debris bodies available from 20 cu. yd. to 40 cu. yd.
- Versatility With five different boom length options and a host of attachments, the Model XLT 70 can be used in a wide variety of applications and adapted to various working environments.



The Lemco Model XLT 70





Distribution in the USA since 2004

WORLD LEADING MANUFACTURER OF SEWER CAMERA EQUIPMENT SINCE 1983

EQUIPMENT INCLUDES: -

CAMERAS

A variety of standard and HD cameras for your every need. Pan and tilt cameras that can be used on a pushrod system or for small mainlines. The World class 135 available in SD or HD. The 135 has a combination of features that creates the best picture on the market inspecting any different size or color of pipe.





→ TOUGH AND DURABLE CRAWLERS

Tough and durable crawlers that make 6" pipes easy to inspect. Crawlers allow you to inspect up to 98" pipe. All crawlers are steerable. The L60 has a standard mechanical lift to center your camera. The Rausch USA crawlers are easily converted to different pipe sizes making the inspections quicker and easier to complete.



CABLE REELS THAT HOLD UP TO 1700' OF CABLE



The Rausch USA Elka 600 Reel is a space saving reel that not only holds 1700' of cable but pivots and telescopes to help you get set up easily. The fully synchronized winch also has an electric winch as standard to raise and lower your equipment very easily.

PORTABLE MAINLINE CAMERA SYSTEMS

Robust design in a portable package. The MOBILE PRO mainline CCTV inspection system features a lightweight cable reel and built-in 12" monitor with dual joystick control of the camera/crawler system, providing a professional and cost-effective solution that can fit in an ATV. Capable of powering any of the quality cameras and crawlers Rausch USA supplies.





WORLD LEADING MANUFACTURER OF SEWER CAMERA EQUIPMENT SINCE 1983

€

LATERAL LAUNCH SYSTEMS



The Rausch USA LATRAS lateral tracking system upgrades the M 135 lateral launch system with a pioneering tracking sensor for the automatic measuring and graphic GPS mapping and documentation of the entire pipe lateral with the lateral camera KS 60 DB.

INSTALLATION



Rausch USA offers the industry standard installation in their Chambersburg, PA plant. Hand crafted installations designed to last the life of the truck. The Rausch USA camera systems can be mounted in vans, trucks or even fork-liftable boxes for pickup trucks and ATV's.

PORTABLE TELEVISE SYSTEMS



RauschUSA offers a variety of systems that will televise and record lines as small at 2" up to 16". Systems include self-leveling cameras, built in sondes, and footage counters.

Ŧ

LASER PROFILING SYSTEMS


The Rausch USA Laser **Profiler features two laser** diodes that are integrated into the KS 135 Scan camera head. When these laser diodes project laser dots

onto the inner pipe wall, the camera head rotates to measure the diameter and all changes thereof via triangulation calculations.

QUICK LOCK POINT REPAIR



RauschUSA offers Quick Lock Point repair systems and supplies. Quick Lock is a strictly mechanical point repair system for the inside repair of pipes. No resin is involved. This revolutionary system consists of only (2) components: a 316L stainless steel sleeve structural body, covered by a seamless EPDM compression seal. Call us for systems information, we also sell the supplies if you are already set up.







RC MOWERS

500 SLOPES

DESIGNED + BUILT IN THE USA

REDEFINING THE BUSINESS OF MOWING

IDEAL FOR:

- HILLSIDE & STEEP-INCLINE MAINTENANCE
- WETLAND & SWAMP PRESERVATION
- RETENTION OR WATER TREATMENT PONDS
- DAM & LEVEE EMBANKMENTS
- LANDFILL SLOPE PRESERVATION
- ROADSIDE MOWING
- RIGHT-OF-WAY & PIPELINE RECLAMATION
- GOLF COURSE MAINTENANCE
- MOWING UNDER SOLAR PANELS

Pasifis Tek



COMPACT VACUUM EXCAVATORS

Pacific Tek "Power Vacuum" Vacuum Excavators are manufactured for potholing/daylighting "vacuum excavation". Every Pacific Tek Vacuum Excavator can non-destructively find utility lines and pipelines, clean out catch basins, and work with Pacific Tek Valve Exercisers. To aid in digging, water or air is used under low pressure to loosen up the dirt so that the Vacuum Excavator can vacuum the dirt into the Vacuum Excavator's debris tank.



These units are offered as a skid mounted vacuum or can be built onto a flatbed or trailer. Pacific Tek offers seven basic tank sizes with over 100 different configurations and options, depending on the customer's needs. The larger tanks have a reverse flow option where, at the flip of a lever, flow is reversed in the system which allows you to either pump liquid or slurry out of the tank to a higher place, or, to free up clogging in the pickup hose by having air blow the reverse direction.



Valve Exercisers, or Valve Operators, are the core of an underground valve maintenance system: used to clean out and excavate to locate valves and lines. Valve Exercisers safely operate underground valves all in one compact unit that can be skid, truck, or trailer mounted.

The valve exercisers include the PT8 portable unit, the PT26 heavy duty operator, and the PT1000 that features a power head slide track. The PT26 and PT1000 valve exercisers / valve operators can be made "smart" with the addition of our data logger or a complete GIS management system.



SEWER VIDEO INSPECTION EQUIPMENT

Hathorn Corporation manufactures a complete line of specialty video inspection cameras to meet our all customers needs ranging from unique Wi-Fi transmitters to small compact systems. Multiple recording options provide high-quality video to clearly see inside the sewer.

PUSH REELS

PUSH RODS

1/2" Diameter 400" Diameter

REEL OPTIONS

Mini Reel 200' of Push Rod Mid-Size Reel 200' of Push Rod Standard Reel 200' - 400' of Push Rod

Hathorn offers reels ranging from 400 ft standard reels to 200 ft mini reels to meet every need for every job.

The Magnum DVR is one of the easiest recording devices available. Just turn it on and push record, it's that easy!



- Audio and Video Out Jacks 10.4" Daylight Readable Monitor Record directly to USB Drive One Touch Recording w/Pause K On Screen Footage Counter

- Voice Over Recording 512Hz Sonde
- Lithium Ion Battery
 Available with Wi-Fi



CONSTRUCTION EQUIPMENT

Concrete and Demolition

Hammers

- Plates
- Rollers
- Trowels
- Breakers
- Rotary/Demolition Hammers
- Saws & Rebar Cutters

Pumps

- Single Phase Submersible Pumps
- Three Phase Submersible Pumps
- Diaphragm Pumps
- Dewatering Pumps

🖬 Trash Pumps

Generators and Lighting

- Premium Portable Generators
- Value Portable Generators

KEG

- Mobile Generators
- Light Towers & Balloons



Designed to aide in routine pipe cleaning and maintenance applications. They are each unique in jetangles, quantities, and locations, and will clean pipes ranging from 2"-48".



Designed to aide inpenetrating tough clogs and obstructions in sewer lines. PENETRATING KEG recommends any high performance penetrating nozzle for total blockages caused by roots, grease, and other flow impediments.



KEG's Rotor Nozzle removes residual grease deposits, tender roots and other vegetation, that leave "streaks" on pipe walls after cleaning to "ensure perfectly cleaned pipe and a finished job", hence the finishing label.

The Difference Is Performance!

KEG offers a wide range of nozzles for the most difficult pipe cleaning conditions imaginable. From value priced Tier 1 nozzles to patented ultra high efficiency Tier 3 nozzles, KEG nozzles get the job done fast. KEG's high efficiency nozzle jets are tuned to match your equipment in order to give you the best possible cleaning, while saving you time, water consumption and fuel costs.











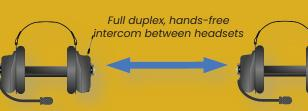
T.MO

- Nozzles, Hoses, Pumps, and sewer cleaning accessories
- All makes and models of side and main brooms
- Sewer Plugs Dead End, Multi Size, and Flow Through, 4" and above for all applications
- Swivels & Ball Valves Several brands of 90° swivels & ball valves always in stock
- Smoke Sticks, Dyes, & Smoke Blowers
- Water Pumps & Parts
- Sewer Hose
- Nozzles
- Extensions
- Tiger Tails
- Top Manhole Rollers
- Conveyor belts
- Dirt shoes

Sector *

INDUSTRIAL HEADSET SYSTEMS

- Up to 8 intercom (unlimited amount of listen-only headsets).
- 8 talk group channels.
- Range: Up to 1,500 feet (line of sight).
- Premium dual-speaker headset with noise reduction rating of 23dB.
- "Instant On" Advanced motion sensor technology.
- Available in Behind-the-Head Style.
- 15 hours battery life.
- Different charging options available.
- Charge anywhere with either a 120V or 12V/24V power source.
- Carrying case available.



HVC-02U

PARTS

Wash Down Guns

Lateral Line Kits

Vacuum Tubes

Level Wind Guides

Footage Counters

Hydrant Wrenches

Hose Mending Equipment

Manhole Hooks

Sand Traps

And more!

Tube Clamps

Root Cutters

LiberatorMAX Wireless Headset Intercom System

> Great for sewer cleaning applications, pipeline inspection, hydro excavation, & other noisy operations!

ZIPPKOOL. REVOLUTIONIZING HEAT-STRESS SAFETY

OUR PRODUCTS ARE MADE OF TWO KEY COMPONENTS:

• A SPECIALLY WOVEN NON-AIR-PERMEABLE FABRIC THAT CREATES MAXIMUM AIRFLOW AROUND YOUR BODY

• A PAIR OF SUPER-LIGHTWEIGHT FAN POWERED BY A RECHARGEABLE LITHIUM-ION BATTERY THAT WILL TRANSFER

UP TO 7.8 GALLONS OF AIR PER SECOND



TRANSFORM YOUR HARD HAT INTO AN AIR-CONDITIONED HARD HAT. REDUCE THE RISK OF HEAT-RELATED ILLNESS, BY KEEPING YOUR HEAD COOL. Pasadena 800.231.6929 Arlington 800.536.5902 San Antonio 210.881.9344

VACTOR



ELGIN TRUVAC **ELLIOTT PACIFIC TEK RC MOWERS STEPP MFG** BUILTRITE **LEMCO RAUSCH USA HATHORN WACKER NEUSON**







www.kinlochequip.com